# WHITE PAPER

**Olivier Monnier**Worldwide Metering Marketing Manager



# **TI Delivers Flexible Power Line Communications Solutions**

# Introduction

Power line communications use existing power line infrastructures as a cost-effective alternative to wireless and other wired communications standards, introducing intelligent monitoring and control to industrial applications such as smart metering. With the many protocol standards and modulation schemes available, developers need a flexible development platform that simplifies design, allows for optimization to environmental conditions, supports local regulations, and can be easily adjusted to conform to evolving standards.

Given its ability to transfer data over the same lines used to carry power, power line communication (PLC) technology offers a cost-effective communication media for a wide range of applications. By eliminating the need to install additional wires to interconnect devices, PLC substantially reduces system cost and increases reliability while enabling efficient communications in environments that might otherwise be too expensive to network.

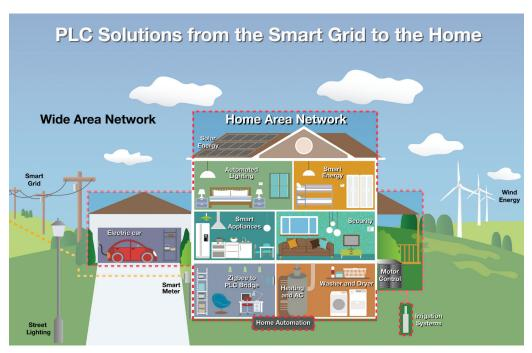
The ability to leverage the existing power line infrastructure has positioned PLC as one of the leading enabling technologies for smart-grid applications. By being able to monitor electricity usage based on time of day and even by device or application, utility companies will be able to provide pricing structures that give consumers incentives to adjust their energy consumption, thus reducing peak load and avoiding the need to construct power plants. PLC also enables more intelligent management of systems, including lighting control, home and building automation of heat and air conditioning, and security.

As a technology, PLC is appropriate for both high-speed broadband network connections, such as to the Internet, as well as for applications requiring narrowband control or low-bandwidth data collection where low cost and high reliability are essential. For smart metering applications, for example, narrowband PLC provides a robust alternative to wireless communication.

More than 200 million electricity meters with communications capabilities are expected to be deployed in Europe, the Middle East and Africa over the coming years. In these regions, concentrators/substations are already electrically connected to between 500 and 1,000 meters, making narrowband PLC a very attractive technology for serving as the infrastructure for the smart grid in these regions. Similarly, narrowband PLC is also gaining ground in home networking, lighting and solar applications.

For applications like smart meters, implementing a low-frequency narrowband PLC technology provides an optimal fit in terms of bandwidth, power and cost requirements. Operating in the narrowband domain (frequencies up to 500 kHz) ensures data integrity while minimizing system cost. With data rates that can vary from 1.2 Kbps up to 128 Kbps based on the existing standards, narrowband PLC also provides sufficient bandwidth for applications such as remote data collection from power meters, lighting control and home automation.

Ultimately, the smart grid will allow remote monitoring and control of end-user equipment using energy consumption reduction strategies based on up-to-date information accessible through the power line. These benefits extend from the home and office to the factory and other industrial applications (such as solar systems, data servers, motor control and irrigation systems). Using PLC, as long as a system is connected to a power grid network, its efficiency and operation can be intelligently managed and improved.



A Figure 1. With the Texas Instruments (TI) plcSUITE™ developers can optimize their designs to specific requirements of an application with the assurance they can adapt to new standards and opportunities as they arise.

# The Power Line Communications Challenge

Developing an efficient PLC implementation is not without its challenges. Power lines are inherently noisy and require a robust architecture to ensure data reliability. In addition, each application and operating environment is different, requiring developers to optimize designs and accommodate a variety of factors. PLC implementations that are too fixed in function can only be applied in a limited number of applications and represent a risky design strategy as standards continue to evolve. Developers need a flexible platform that enables them to optimize designs to the particular requirements of each application and that will allow designs to adapt to new standards and market opportunities as they arise. In this way, intellectual property can be reused across multiple applications to accelerate development and speed time to market while expanding market opportunities.

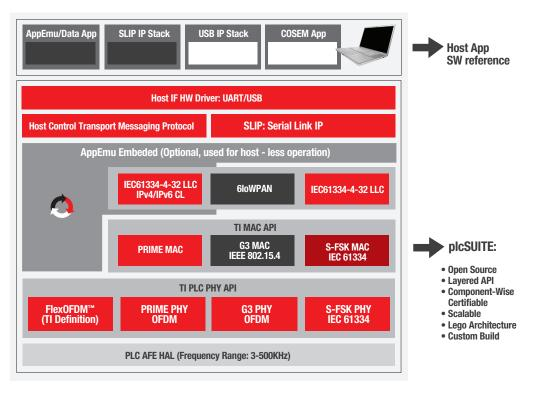
A key part to achieving flexibility is a modular architecture in terms of hardware and software. Breaking down complex PLC systems into a number of independent subsystems allows developers to change one aspect of a design – such as the modulation scheme or protocol used – without having to completely redesign the entire system.

- Modulation Scheme: Flexibility at the hardware level enables developers to implement the most
  efficient modulation scheme for a particular application. For example, several modulation schemes are
  available for narrowband communications, including spread frequency shift key (S-FSK) and orthogonal
  frequency-division multiplexing (OFDM) modulation. With a choice of modulation schemes, developers
  can evaluate the effectiveness of each before selecting one to use in a design.
- Communication Protocols: For purposes of interoperability, devices may need to be compliant to a
  particular protocol standard. By utilizing a flexible platform, developers can easily implement all of the
  popular PLC standards including SFSK (IEC61334), PRIME and G3, as well as keep devices up-to-date
  as standards continue to evolve. Additionally, it becomes a simple process to migrate designs to new
  applications and therefore standards without having to completely redesign hardware or firmware.

Compliance to Local Regulations: Enthusiastic support for green electronics has resulted in
increasing regulation (CENELEC, FCC, ARIB, etc.), which can substantially impact smart-grid and
other PLC-based applications. Developers need tools to not only ensure that devices meet such
regulations but also to help speed compliance testing and approval to minimize any delays to market.

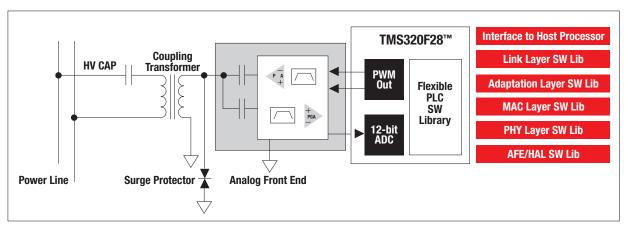
# Flexible Design

Texas Instruments (TI) eases development with its flexible PLC development platform. The PLC modem hardware tool comprises separate analog front end (AFE), MCU and docking station modules. Modularity allows developers to easily adjust a system's hardware capabilities to match the various PLC modem specifications without impacting other areas of the design. For example, in addition to PRIME and G3 standards support, TI is supporting a proprietary, fully-programmable OFDM-based system with the FlexOFDM™ library, which allows developers to further improve efficiency by tuning performance and robustness for specific environmental factors or, if required, quickly define a custom OFDM implementation with configurable frequency band, number of data tones, etc. These improvements can be made independently of protocol and application software. Once the design is completed, developers can cost-reduce the various modules into a single hardware component.



▲ Figure 2. plcSUITE software frame

The PLC modem software (plcSUITE™) is delivered as a powerful framework aimed at enabling developers to quickly develop and test robust PLC implementations. The flexibility of the platform allows developers to separate the modulation implementation, protocol design and application development from each other. The platform also utilizes a graphical user interface (GUI) for easy visualization and tuning of key PLC modem performance parameters.



▲ Figure 2. Ti's narrowband PLC solution

By abstracting the complexity of PLC modem design, TI has lowered the entry barrier to introducing PLC to a wide range of industrial applications. The efficiency and flexibility of TI's PLC solution enables quick differentiation and customization to specific application requirements and gives developers the option of cost-effectively introducing PLC to existing designs. In addition, plcSUITE will be scalable across the entire C2000<sup>TM</sup> MCU family, allowing developers to select an ideal MCU with the right blend of processing capacity and peripherals for implementing a complete application plus PLC.

With its unique modular hardware architecture and flexible software framework, the TI PLC modem is the industry's only PLC technology, capable of supporting multiple standards and modulation schemes with a single platform. Tl's PLC road map will also provide developers with PLC solutions for every stage of the smart grid, from utility substations through the entire home area network.

Power line communications promises to change the way we monitor and control our world. By leveraging the existing power line infrastructure as a data link, for many applications PLC is the most cost-effective communication media available.

Leading the industry with the most flexible PLC solutions on the market, TI continues to invest heavily in smart-grid and smart-metering technology. TI has recently opened a worldwide PLC design center in Dallas and is a principal member of PRIME, as well as serving as a contributing member of the HomeGrid Alliance, IEEE P1901.2, ITU G.hnem and SAE/ISO-IEC. Designers can further accelerate time to market for PLC-based products by leveraging TI's extensive OFDM modulation and signal-processing expertise in industrial and analog designs. For more information about TI's power line communication products, visit www.ti.com/plc.

Important Notice: The products and services of Texas Instruments Incorporated and its subsidiaries described herein are sold subject to TI's standard terms and conditions of sale. Customers are advised to obtain the most current and complete information about TI products and services before placing orders. TI assumes no liability for applications assistance, customer's applications or product designs, software performance, or infringement of patents. The publication of information regarding any other company's products or services does not constitute TI's approval, warranty or endorsement thereof.

The platform bar and E2E are trademarks of Texas Instruments. C2000, FlexOFDM and plcSUITE are trademarks of Texas Instruments. All other trademarks are the property of their respective owners.

TEXAS INSTRUMENTS E042210

### IMPORTANT NOTICE

Texas Instruments Incorporated and its subsidiaries (TI) reserve the right to make corrections, modifications, enhancements, improvements, and other changes to its products and services at any time and to discontinue any product or service without notice. Customers should obtain the latest relevant information before placing orders and should verify that such information is current and complete. All products are sold subject to TI's terms and conditions of sale supplied at the time of order acknowledgment.

TI warrants performance of its hardware products to the specifications applicable at the time of sale in accordance with TI's standard warranty. Testing and other quality control techniques are used to the extent TI deems necessary to support this warranty. Except where mandated by government requirements, testing of all parameters of each product is not necessarily performed.

TI assumes no liability for applications assistance or customer product design. Customers are responsible for their products and applications using TI components. To minimize the risks associated with customer products and applications, customers should provide adequate design and operating safeguards.

TI does not warrant or represent that any license, either express or implied, is granted under any TI patent right, copyright, mask work right, or other TI intellectual property right relating to any combination, machine, or process in which TI products or services are used. Information published by TI regarding third-party products or services does not constitute a license from TI to use such products or services or a warranty or endorsement thereof. Use of such information may require a license from a third party under the patents or other intellectual property of the third party, or a license from TI under the patents or other intellectual property of TI.

Reproduction of TI information in TI data books or data sheets is permissible only if reproduction is without alteration and is accompanied by all associated warranties, conditions, limitations, and notices. Reproduction of this information with alteration is an unfair and deceptive business practice. TI is not responsible or liable for such altered documentation. Information of third parties may be subject to additional restrictions.

Resale of TI products or services with statements different from or beyond the parameters stated by TI for that product or service voids all express and any implied warranties for the associated TI product or service and is an unfair and deceptive business practice. TI is not responsible or liable for any such statements.

TI products are not authorized for use in safety-critical applications (such as life support) where a failure of the TI product would reasonably be expected to cause severe personal injury or death, unless officers of the parties have executed an agreement specifically governing such use. Buyers represent that they have all necessary expertise in the safety and regulatory ramifications of their applications, and acknowledge and agree that they are solely responsible for all legal, regulatory and safety-related requirements concerning their products and any use of TI products in such safety-critical applications, notwithstanding any applications-related information or support that may be provided by TI. Further, Buyers must fully indemnify TI and its representatives against any damages arising out of the use of TI products in such safety-critical applications.

TI products are neither designed nor intended for use in military/aerospace applications or environments unless the TI products are specifically designated by TI as military-grade or "enhanced plastic." Only products designated by TI as military-grade meet military specifications. Buyers acknowledge and agree that any such use of TI products which TI has not designated as military-grade is solely at the Buyer's risk, and that they are solely responsible for compliance with all legal and regulatory requirements in connection with such use.

TI products are neither designed nor intended for use in automotive applications or environments unless the specific TI products are designated by TI as compliant with ISO/TS 16949 requirements. Buyers acknowledge and agree that, if they use any non-designated products in automotive applications, TI will not be responsible for any failure to meet such requirements.

Following are URLs where you can obtain information on other Texas Instruments products and application solutions:

Products		Applications	
Amplifiers	amplifier.ti.com	Audio	www.ti.com/audio
Data Converters	dataconverter.ti.com	Automotive	www.ti.com/automotive
DLP® Products	www.dlp.com	Communications and Telecom	www.ti.com/communications
DSP	<u>dsp.ti.com</u>	Computers and Peripherals	www.ti.com/computers
Clocks and Timers	www.ti.com/clocks	Consumer Electronics	www.ti.com/consumer-apps
Interface	interface.ti.com	Energy	www.ti.com/energy
Logic	logic.ti.com	Industrial	www.ti.com/industrial
Power Mgmt	power.ti.com	Medical	www.ti.com/medical
Microcontrollers	microcontroller.ti.com	Security	www.ti.com/security
RFID	www.ti-rfid.com	Space, Avionics & Defense	www.ti.com/space-avionics-defense
RF/IF and ZigBee® Solutions	www.ti.com/lprf	Video and Imaging	www.ti.com/video
		Wireless	www.ti.com/wireless-apps