
3M[™] HSHM Guide Pin and Guide Socket

Hardware HSHM Series



- Robust metal guide pin and guide socket
- Compatible with CompactPCI®, HM, HSHM, and UHM backplane systems
- Equipped with Loctite DRI-LOC 204
- Guide pin threads equipped with Loctite DRI-LOC 204
- · Lead free
- See the Regulatory Information Appendix (RIA) in the "RoHS compliance" section of www.3mconnector.com for compliance information (RIA E1 & C1 apply)

Date Modified: September 24, 2010

TS-2095-B Sheet 1 of 4

Physical

Material: Guide Pin - Stainless Steel Guide Socket- Zinc Alloy

Electrical

Not Applicable

Environmental

Not Applicable

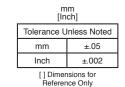
Loctite is a trademark of Henkel Corporation. MetPak and HSHM in design are trademarks of 3M Company.

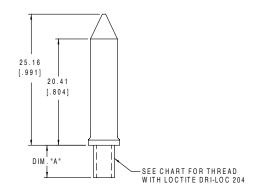
3M[™] HSHM Guide Pin and Guide Socket

Hardware HSHM Series

Guide Pin Drawing

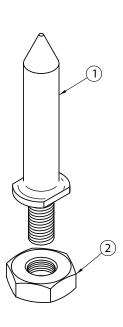




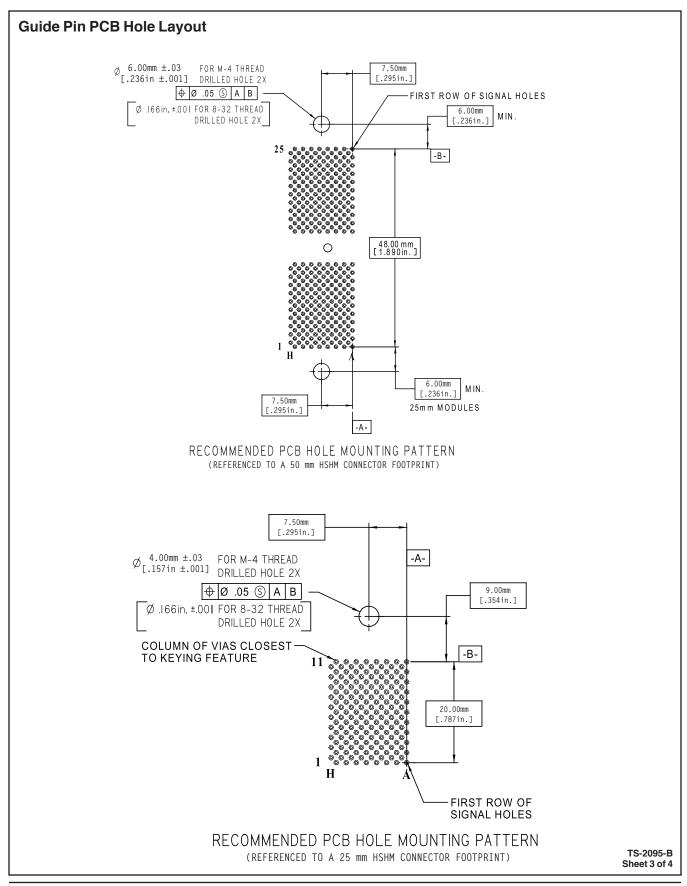


GUIDE PIN					
DESCRIPTION/ PART NUMBER	DIMENSION "A"	THREAD	GUIDE PIN PART No.		
HSHM-GUIDE-PIN-1	6.2 [.244]	M47-6G	15-0303-2871-8		
HSHM-GUIDE-PIN-2	7.5 [.295]	M47-6G	15-0303-6801-1		
HSHM-GUIDE-PIN-3	9.2 [.362]	M47-6G	15-0303-6811-0		
HSHM-GUIDE-PIN-4	12.7 [.500	8-32 UNC-2A	15-0303-6821-9		
HSHM-GUIDE-PIN-5	12.7 [.500]	M47-6G	15-0303-6831-8		
HSHM-GUIDE-PIN-6	15.0 [.591]	M47-6G	15-0000-0838-1		

GUIDE PIN KITS						
KIT DESCRIPTION/ PART NUMBER	KIT PART No.	ITEM#	ITEM DESCRIPTION	ITEM PART No.		
HSHM-GUIDE-PIN-1-KIT	70-0100-2444-9					
		1	HSHM-GUIDE-PIN-1	15-0303-2871-8		
		2	NUT-M4	15-0420-1590-7		
HSHM-GUIDE-PIN-2-KIT	70-0100-2445-6					
		1	HSHM-GUIDE-PIN-2	15-0303-6801-1		
		2	NUT-M4	15-0420-1590-7		
HSHM-GUIDE-PIN-3-KIT	70-0100-2446-4					
		1	HSHM-GUIDE-PIN-3	15-0303-6811-0		
		2	NUT-M4	15-0420-1590-7		
HSHM-GUIDE-PIN-4-KIT	70-0100-2447-2					
		1	HSHM-GUIDE-PIN-4	15-0303-6821-9		
		2	NUT 8-32 UNC-2B	26-1021-0167-7		
HSHM-GUIDE-PIN-5-KIT	15-0209-9770-4					
		1	HSHM-GUIDE-PIN-5	15-0303-6831-8		
		2	NUT-M4	15-0420-1590-7		
HSHM-GUIDE-PIN-6-KIT	70-0100-2448-0					
		1	HSHM-GUIDE-PIN-6	15-0000-0838-1		
		2	NUT-M4	15-0420-1590-7		



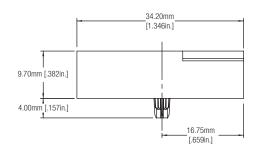
TS-2095-B Sheet 2 of 4 Hardware HSHM Series

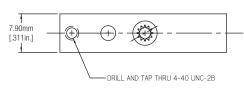


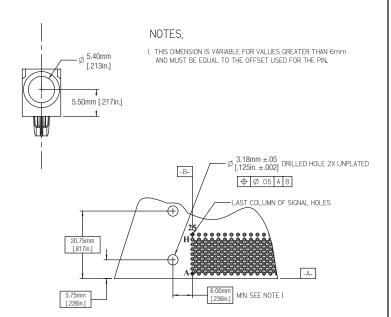
3M[™] HSHM Guide Pin and Guide Socket

Hardware HSHM Series

Guide Socket and PCB Hole Layout







RECOMMENDED PCB HOLE MOUNTING PATTERN (REFERENCED TO A TYPICAL HSHM CONNECTOR FOOTPRINT)

GUIDE SOCKET					
DESCRIPTION/ PART NUMBER	THREAD	GUIDE SOCKET PART No.			
HSHM-GUIDE-SOCKET-1	4-40 UNC-2B	15-0303-2861-9			

TS-2095-B Sheet 4 of 4

Important Notice All statements, technical information, and recommendations related to 3M's products are based on information believed to be reliable, but the accuracy or completeness is not guaranteed. Before using this product, you must evaluate it and determine if it is suitable for your intended application. You assume all risks and liability associated with such use. Any statements related to the product which are not contained in 3M's current publications, or any contrary statements contained on your purchase order shall have no force or effect unless expressly agreed upon, in writing, by an authorized officer of 3M. Warranty; Limited Remedy; Limited Liability. This product will be free from defects in material and manufacture for a period of one (1) year from the time of purchase. 3M MAKES NO OTHER WARRANTIES

INCLUDING, BUT NOT LIMITED TO, ANY IMPLIED WARRANTY OF MERCHANTABILITY OR FITNESS FOR A PARTICULAR PURPOSE. If this product is defective within the warranty period stated above, your exclusive remedy shall be, at 3M's option, to replace or repair the 3M product or refund the purchase price of the 3M product. Except where prohibited by law, 3M will not be liable for any indirect, special, incidental or consequential loss or damage arising from this 3M product, regardless of

3M is a trademark of 3M Company.

the legal theory asserted.

6801 River Place Blvd. Austin, TX 78726-9000

www.3Mconnector.com

U.S.A. 1-800-225-5373

3M Electronics Solutions Division