

## 83893 plastic, for hinged guards Lever on right 2-pole Part number 83893301



- Door hinge safety switches for monitoring guards or rotating housings on small machinery
- Plastic bodies and heads
- Stainless steel lever and fixing accessories
- Heads have 4 possible positions at 90°
- Positive opening contacts

Туре	Type of contacts	Action
<b>83 893 301</b> Lever on right 2-pole	NC+NO break before make	Slow action
ecifications		
linimum actuation speed	0,01 m/s	
nvironment		
onforming to standards Products	IEC 947-5-1, EN 60 947-5-1, UL 508, CSA C22-2 no.14, JIS C4520 (See P.3/4)	
Conforming to standards Machine assemblies	IEC 204-1, EN 60 204-1, EN 1088, EN 292	
Certifications	UL, CSA	
Protective treatment in normal operation	"TC" and "TH"	
「emperature Use (°C)	-25 →+70	
Storage temperature ( <sup>0</sup> C)	-40 →+70	
/ibration resistance according to IEC/EN 60068-2-6		
Schok resistance according to IEC 28-2-27		
Degree of protection according to IEC 529 and IEC 947-5	<sup>5-</sup> IP 67	
Cable entry	One threaded hole for cable gland 11	
lectrical characteristics		
Assigned working characteristics	AC 15 A 300 Ue = 240 V, le = 3 A DC 13 Q 300 Ue = 250 V, le = 0.27 A Ui = 500 V	
Assigned insulation voltage according to IEC 947-5-1		
	Ui = 300 V	
Assigned impulse voltage according to IEC 947-5-1	Uimp = 6 KV	
Thermal rating according to IEC 947-5-1	Ithe = 10 A	
Electric shock protection Class 2 according to IEC 536	•	
Resistance between terminals according to IEC 954-5-4	$\leq 30 \text{ m}\Omega$	
Protection against short circuits	Cartridge fuse 10 A gG (gl)	
Connection Screw clamp terminals	•	
Clamping capacity with or without ferrule	min. 1 x 0,5 mm <sup>2</sup> , max. 1,5 mm <sup>2</sup>	
Electrical life according to IEC 947-5-1 appendix C		

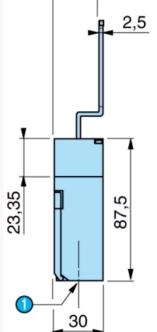
Tripping angle	5°
Minimum actuation torque (Nm)	0,1 Nm
Minimum positive opening torque (Nm)	0,25 Nm
Mechanical life (operating cycles)	10 <sup>6</sup>
Cable entry according to NFC 68 300	1 PG 11
Weight (g)	145

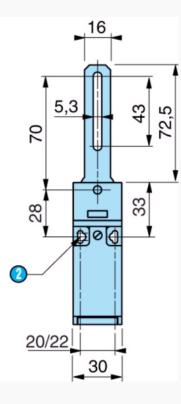
N°	Legend
•	or

## 29/10/2013


## Dimensions (mm)







Nº	Legend
1	1 threaded hole for cable gland 11
	2 slots Ø 4.3 x 8.3 fixing centres 22 ; 2 holes Ø 4.3 fixing centres 20



N°	Legend
0	closed
0	open