

Tsi574 Serial RapidIO Switch

Features

Serial RapdIO Interfaces

- 40 Gbits/s Full-Duplex Serial RapidIO
- Open Standard Compliant
 - RapidIO Interconnect Specification (Revision 1.3)
 - IEEE 1149.6 AC-JTAG

Configurable

- Up to four 4x links
- Up to eight 1x links
- Each 4x link can be separated into two, 1x
- Supports 1.25, 2.5 and 3.125 Gbaud rates
- Hot Swap
 - Live insertion and extraction of field replaceable units
- I²C Master/Slave
- Multicast event control symbol
- Lane swap

The Tsi574 enhances system scalability through device configuration and provides architects and designers with a solution for both throughput intensive and power sensitive applications.

Performance

- Low latency through packet cut-through
- Full duplex, line rate termination. non-blocking fabric
- Prevention of head-of-line blocking
- Error management extensions
- Multicast
- Performance monitoring and statistic
- Programmable buffer management
- Additional scheduling algorithms

Low Power

- Programmable SerDes
- Configurable on port width and speed
- Configurable port power down
- Further power savings from Tsi564A

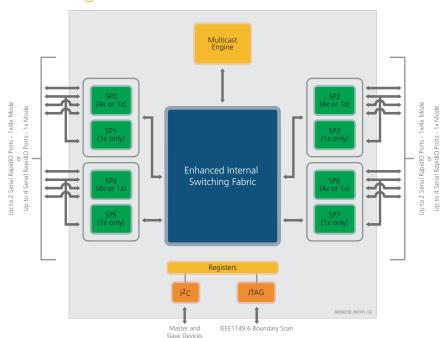
- Integrated SerDes
 - Small, 399 HSBGA, 21mm package

The Tsi574TM is a third generation RapidIO switch supporting 40 Gbits/s aggregate bandwidth. The Tsi574 is part of a family of switches that enable customers to develop systems with robust features and high performance at low cost.

The Tsi574 provides designers and architects with maximum scalability to design the device into a wide range of applications. Flexible port configurations can be selected through multiple port width and frequency options.

Building on the industry leading Tsi564ATM 4/8 Port Serial RapidIO Switch, the Tsi574 contains all the benefits of its predecessor plus enhances the fabric switching capabilities through the addition of multicast, traffic management through scheduling algorithms, programmable buffer depth, and fabric performance monitoring to supervise and manage traffic flow.

Block Diagram



Embedded applications further benefit from the ability to route packets to multiple endpoints through hierarchical lookup tables, independent unicast and multicast routing mechanisms, and error management extensions that provide proactive issue notification to the fabric controller. In addition, the Tsi574 supports both in-band serial RapidIO access and out-of-band access to the full fabric register set through the I²C interface.

Benefits

- Scalability: Single solution for mesh, fabric, and aggregated systems
- Performance: Improved system and distributed processing performance
- Power: SerDes implementation for low power solution

Specifications

- Technology: 0.13umVoltage: 1.2V and 3.3V
- Low power consumption
- Package: 399 ball, 21mm x 21mm, 1mm ball pitch FCBGA
- Rated for commercial and industrial temperatures
- Forward compatible with the Tsi564A Serial RapidIO Switch allowing easy migration for existing systems.

Target Markets

Wireless Infrastructure

 Node B, Radio Network Controller, Media Gateway

Communications Wireline Infrastructure

 Multiservice WAN Switches, 1 to 10 Gbit Ethernet Switches, 1 to >10Gbit Routers, DSLAMs

Storage

 Storage Area Networks, Network Attached Storage, High-Performance Work Stations, Multi-service Access Nodes, Carrier-grade VoIP

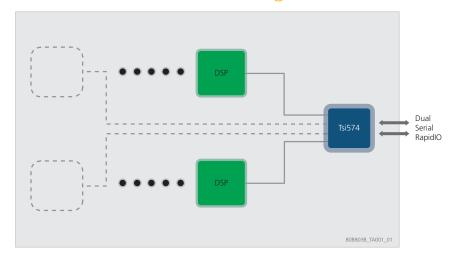
Video Infrastructure

- Broadcast, imaging, and encoding
- Architecture Standards
- ATCA, MicroTCA, VXS, VPX

Typical Applications

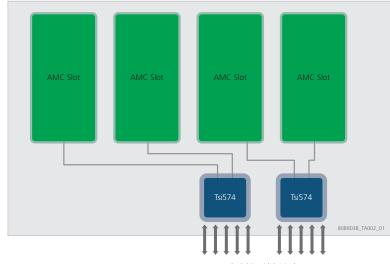
The Tsi574 can be used in many embedded communication applications. It provides chip-to-chip interconnect between I/O devices and can replace existing proprietary backplane fabrics for board-to-board interconnect which improves system cost and product time-to-market.

Processor Farm Mezzanine Diagram



The Tsi574 provides traffic aggregation through packet prioritization when it is used with RapidlO-enabled I/O devices. When it is in a system with multiple RapidlO-enabled processors it provides high performance peer-to-peer communication through its non-blocking switch fabric.

Switch Carrier Blade Diagram



Serial RapidIO Mesh

DISCLAIMER Integrated Device Technology, Inc. (IDT) and its subsidiaries reserve the right to modify the products and/or specifications described herein at any time and at IDT's sole discretion. All information in this document, including descriptions of product features and performance, is subject to change without notice. Performance specifications and the operating parameters of the described products are determined in the independent state and are not guaranteed to perform the same way when installed in customer products. The information contained herein is provided without representation or warranty of any kind, whether express or implied, including, but not limited to, the suitability of IDT's products for any particular purpose, an implied warranty of merchantability, or non-infringement of the intellectual property rights of others. This document is presented only as a guide and does not convey any license under intellectual property rights of IDT or any third particular.

IDT's products are not intended for use in life support systems or similar devices where the failure or malfunction of an IDT product can be reasonably expected to significantly affect the health or safety of users. Anyone using and IDT product in such a manner does so at their own risk, absent an express, written agreement by IDT.

Integrated Device Technology, IDT and the IDT logo are registered trademarks of IDT. Other trademarks and service marks used herein, including protected names, logos and designs, are the property of IDT or their respective third party owners.



CORPORATE HEADQUARTERS 6024 Silver Creek Valley Road San Jose, CA 95138

for SALES: 800-345-7015 or 408-284-8200 fax: 408-284-2775 www.idt.com for Tech Support: 408-360-1533 sRIO@idt.com Document: 80B803B_FB001_04