



EIA -Based VectorPaktm Subrack Systems

Card Guides

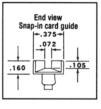
SNAP-IN CARD GUIDE

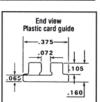
B

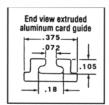
SCREW-IN CARD GUIDE

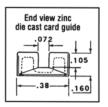
A

End view extruded









Part No.	Туре	Length A	Centers B	Card Length	Application
CG2-45P	Plastic, Screw	2.89"	2.25"	4.50"	
CG2-45S	Nylon, Snap-in	3.17"	2.25"	4.50"	Subrack series 12,
CG2-50P	Plastic, Screw	4.39"	3.75"	5.00"	13, 14, 17, 18 & 100
CG2-65M	Metal, Die Cast Screw	5.42"	4.50"	6.50"	and Vector P series sidewalls
CG2-65P	Plastic, Screw	5.42"	4.50"	6.50"	sidewalls
CG2-65S	Nylon, Snap-in	5.42"	4.50"	6.50"	
CG2-80P	Plastic, Screw	6.64"	6.00"	8.00"	Subrack series 14,
CG2-80S	Nylon, Snap-in	6.93"	6.00"	8.00"	15, 17, 18 and 100
CG2-95M	Metal, Screw	8.14"	7.50"	9.50"	and Vector P series
CG2-95P	Plastic, Screw	8.14"	7.50"	9.50"	sidewalls ending in 119 or 156
CG2-95S	Nylon, Snap-in	8.43"	7.50"	9.50"	113 01 130
CG2-135M	Metal, Screw	13.19"	12.55"	13.50"	CCA19
CG2-135P	Plastic, Screw	13.19"	12.55"	13.50"	

Packages of 12 ea. Screw down types include installation hardware and are available in custom lengths on request.

Free Standing Connector Mounted Card Guides

Secure connection, rugged support of 0.062" thick PCB's when space is limited. P/N BR27D is die cast of zinc alloy#3 (ASTM B240-06). Other sizes are 6063 T5 aluminum alloy. All sizes include HD55 hardware kit to attach connector to board. Connector not included (See Page 70). All sold as a pair and are fully RoHS compliant.

Part No.	Use With Connector	For Use With	Material
BR27D	R644, R644-2, R644-3C, R64	44-3F 4.5"W (3677, 3682 & 3662 series), Page 57	Zinc #3
BR27-1	R636-1, R636-2	4.5"W (3719 series), Page 58	Al Alloy 6063 T5
BR27-3	R630	2.73"W (3797 series), Page 56	Al Alloy 6063 T5
BR27-5	R656-1, R656-2	4.5"W (4610 series), Page 63	Al Alloy 6063 T5

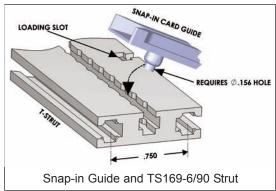


High quality card guides feature tapered slots for

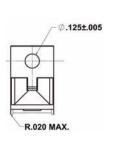
easy insertion. Snap-in nylon models provide easy installation and removal without tools, and can be positioned at 0.25" increments (64 0.156" holes on 0.250" centers) when used with Vector-Pak T-struts

(TS169-6/90). Screw-mounted models (installation

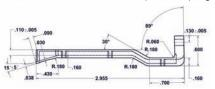
Metal or plastic screw down card guides attach with SC4-27/25 flat head screw and NT4-7PA square nut











www.vectorelect.com



BR27D Zinc die-cast model shown

Details of BR27-1, -3 & -5 at

www.vectorelect.com

Specification subject to change without notice

800-423-5659





