




0.4mm Pitch, Stacking Type Board-to-Board Connector

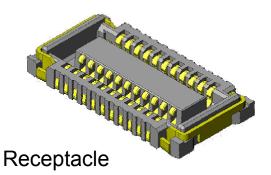
WP3 Series

CONNECTOR
MB-0229-1
September 2011

RoHS Compliant



Plug



The WP3 Series is a low-profile board-to-board (FPC) connector with 0.4mm pitch spacing that is ideal for high-density mounting in slim information communication devices like mobile phones, smartphones, and notebook PCs.

Features

- 16 to 80 pos., 0.4mm pitch, 2 rows, 1.0mm stacking height.
- Independent 2-point contact design to resist twisting stress.
- Contact structure ensures high wear-resistance and high contact reliability.
- Secure hold-downs prevent insulator breakage and peeling from FPC (receptacle side).
- Ni barrier on contact of both plug and receptacle prevents solder wicking.
- Pb-free.
- * Inspection jig connector for both plug and receptacle are available. (Note 1)

General Specifications

■No. of Contacts:

16, 20, 22, 24, 30, 36, 40, 42, 50, 64, 70, 80 pos.

■Pitch: 0.4mm, 2 rows

■Operating Temperature:

-45 Deg. C to +85 Deg. C

■Contact Resistance:

 $70m\Omega$ max (initial)

■Life Time: 50 mating cycles

■Rated Current:

AC, DC 0.4A each per terminal

■Rated Voltage: AC, DC 50V

■Insulation Resistance: 100MΩ min. (initial)

■Dielectric Withstanding Voltage:

AC250Vr.m.s per minute

■Total Insertion Force:

1N x n max. (n: No. of pos.)

■Total Extraction Force:

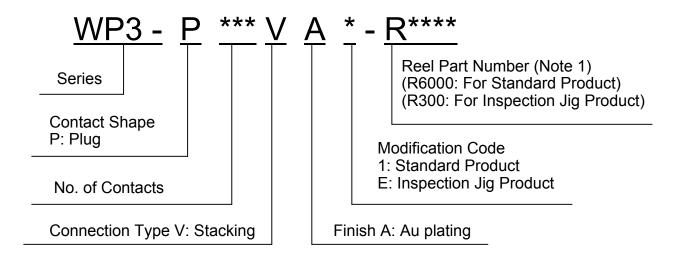
0.15N x n min. (n: No. of pos.)

Note1) Please contact us for details on inspection jig connector specifications.

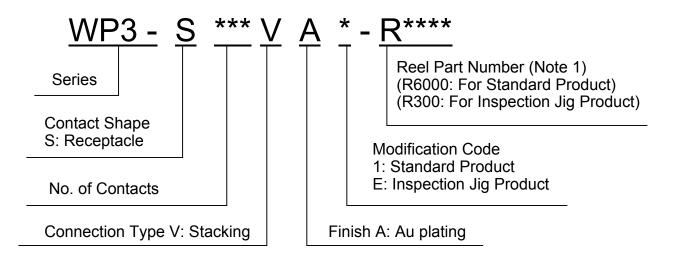
Materials and Finishes

Component	Material / Finish
Contact	(Contact area) Cu alloy / Au plating (0.1 µm min.) (Mounting area) Cu alloy / Au plating (0.05 µm min.)
Insulator	Heat-resistant plastic
Hold-Down	Plug: Cu alloy / Au plating (0.1µm min.) Receptacle: Cu alloy / Sn plating

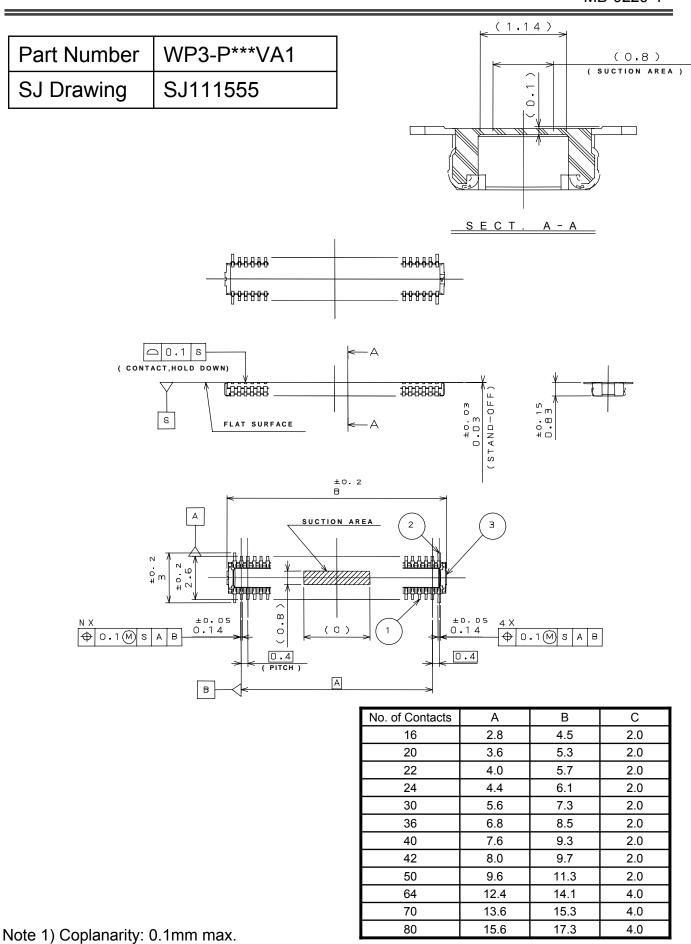
Ordering Information (Plug)



Ordering Information (Receptacle)



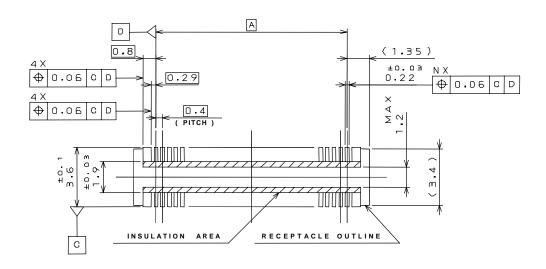
Note 1) An embossed tape reel contains 6,000 pieces of standard product, or 300 pieces of inspection jig product. Please contact us for details on embossed tape specifications.



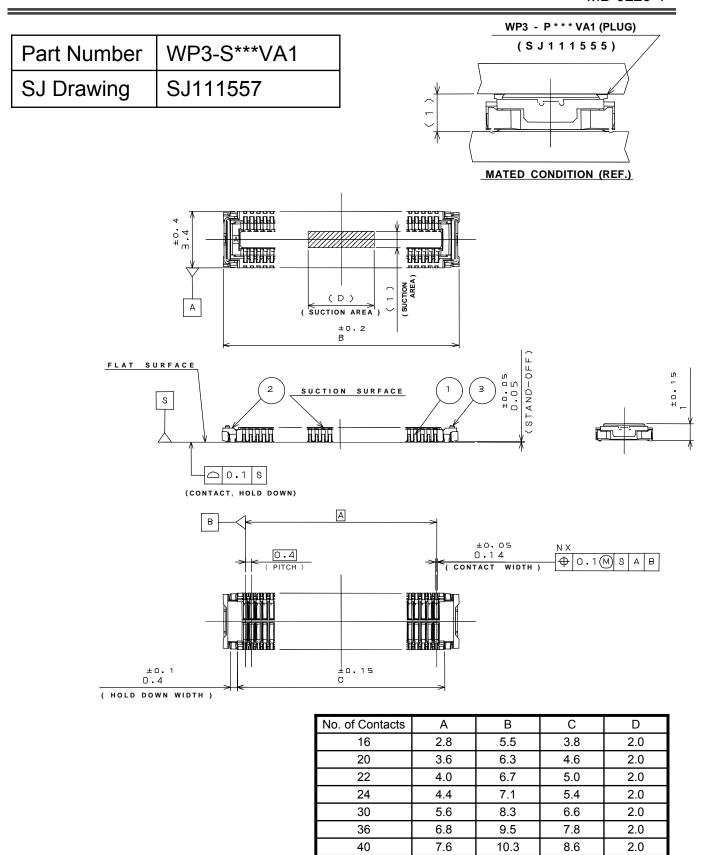
Note 2) An embossed tape reel contains 6,000 pieces.

Please contact us for details on embossed tape specifications.

Part Number	WP3-P***VA1
SJ Drawing	SJ111555



Applicable Dimensions of Board (For reference)



42

50

64

70

8.0

9.6

12.4

13.6

15.6

10.7

12.3

15.1

16.3

18.3

9.0

10.6

13.4

14.6

16.6

Note 1) Coplanarity: 0.1mm max.

Note 2) An embossed tape reel contains 6,000 pieces.

Please contact us for details on embossed tape specifications.

2.0

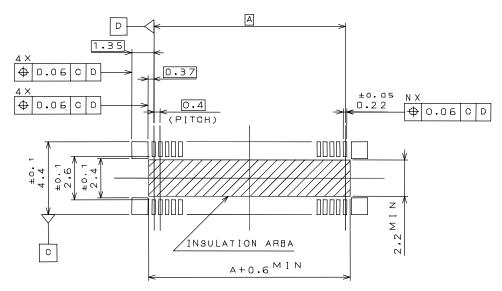
2.0

4.0

4.0

4.0

Part Number	WP3-S***VA1
SJ Drawing	SJ111557



<u>Applicable Dimensions of Board</u> (For reference)

Product Line-up

Plug Part Number (Drawing)	Receptacle Part Number (Drawing)
WP3-P***VA1	WP3-S***VA1
(SJ111555)	(SJ111557)

Japan Aviation Electronics Industry, Limited

Product Marketing Division

Aobadai Building, 3-1-19, Aobadai, Meguro-ku, Tokyo 153-8539 Phone: +81-3-3780-2787 FAX: +81-3-3780-2946 **Notice:** Products shown in this brochure are made for the applications listed below. However, if the above-mentioned products are to be used in aerospace devices, marine cable-connection devices, atomic power control systems, medical equipment for life-support systems, or any other specific application requiring extremely high reliability, please contact JAE for further information.

Recommended applications: Computers, Office machines, Measuring devices,

Telecommunication devices (Terminals, Mobile devices), AV devices, Household applications, FA devices, etc.