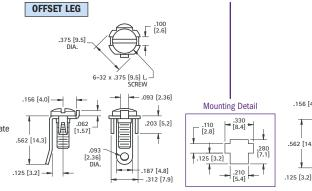


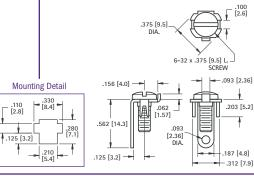
SPECIFICATIONS

Terminal: .032 (.81) Steel, Tin Plate Screw: Steel. Nickel Plate (Screw Installed & Captivated)

Rated: 15 Amps

CAT. NO. 1248





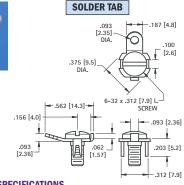


SPECIFICATIONS

Terminal: .032 (.81) Steel, Tin Plate Screw: Steel, Nickel Plate (Screw Installed & Captivated)
Rated: 15 Amps

CAT. NO. 1215



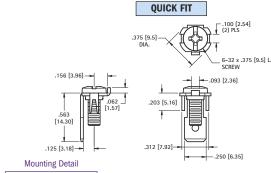


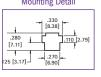
SPECIFICATIONS Terminal: .032 (.81) Steel, Tin Plate

Screw: Steel, Nickel Plate (Screw Installed & Captivated)

CAT. NO. 1232 Rated: 15 Amps







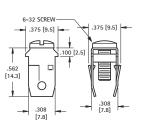
SPECIFICATIONS

Terminal: .032 (.81) Brass, Tin Plate Screw: Steel, Nickel Plate (Screw Installed & Captivated) Rated: 15 Amps

STRAIGHT LEG

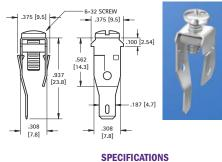
CAT. NO. 1217





Mounting Detail

.312 [7.9] SOR





CAT. NO. 1273

Terminal: .020 (.51) Steel, Tin Plate

Screw: Steel, Zinc Plate.

Rated: 15 Amps

(Screw Installed & Captivated)

OUICK-FIT

.064 [1.6] 6-32 THREAD .108 [2.7] [1.8] .365 .178 [4.5]



Mounting Detail



SPECIFICATIONS Material: .032 (.81) Brass, Nickel Plate

Rated: 15 Amps

QUICK-FIT

CAT. NO. 1247 (No Screw Supplied) CAT. NO. 1251 (Screw Installed)

Rated: 15 Amps

Screw: Steel, Zinc Plate,

(Screw Installed & Captivated)

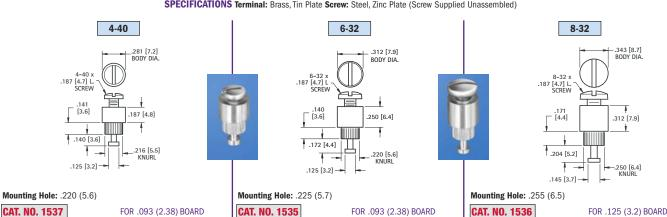
SPECIFICATIONS

Terminal: .020 (.51) Steel, Tin Plate

CAT. NO. 1272

BINDING POST TERMINALS (RIVET TYPE)

SPECIFICATIONS Terminal: Brass, Tin Plate Screw: Steel, Zinc Plate (Screw Supplied Unassembled)



Tel (718) 956-8900 • Fax (718) 956-9040 (800) 221-5510 • kec@keyelco.com