RUGGED STEEL BATTERY CLIPS

"AA" · "C" · "D"

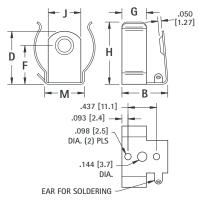
Refer to page 32 for Battery Contact Layout & Mounting Details

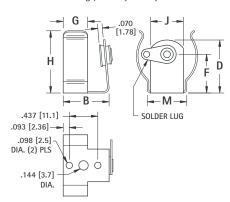
SPECIFICATIONS Clips: Spring Steel, Nickel Plate Contact Eyelets: Brass, Nickel Plate Insulating Washers: Moisture Proof, Resin Impregnated Fibre Solder Lugs: Brass, Tin Plate

· Available with insulated or non-insulated contact. Positive contact grips battery securely.



Non-Insulated Contact



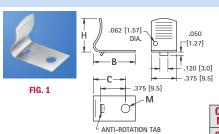




Insulated Contact

CAT. NO.	DWG. NO.	В	D	F	G	Н	J	M	STEEL THICKNESS	BATTERY DIAMETER MIN MAX.	CELL SIZE
86	1	.703 (17.9)	.812 (20.6)	.593 (15.1)	.375 (9.5)	.937 (23.8)	.500 (12.7)	.605 (15.4)	.020 (.51)	.875 to 1.125 (22.2 to 28.6)	"C"
87	2	.100 (11.0)	.012 (20.0)	.000 (10.1)	.010 (0.0)	.301 (20.0)	.000 (12.1)	.000 (10.4)	.020 (.01)	.013 to 1.123 (22.2 to 20.0)	U
88	2	.775 (19.7)	1.075 (27.3)	.750 (19.1)	//37 /11 1\) 1.187 (30.1)	.500 (12.7)	.609 (15.5)	.020 (.51)	1.187 to 1.350 (30.1 to 34.3)	"D"
89	1	.110 (10.1)		.100 (10.1)	.401 (11.1)						D
99	1	.703 (17.9)	.609 (15.5)	.375 (9.5)	.375 (9.5)	.609 (15.5)	.312 (7.9)	.353 (9.0)	.015 (.39)	.531 to .650 (13.5 to 16.5)	"AA"
100	2	.103 (11.3)	.003 (10.0)	.313 (3.3)	.313 (3.3)	.003 (13.3)	.312 (1.8)	.333 (3.0)	.013 (.33)	.331 (0.030 (13.3 (0 10.3)	AA

ECONOMY CONTACTS

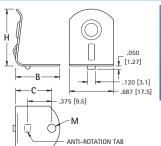


"AA" · "C" · "D"

Refer to page 32 for Battery Contact Layout & Mounting Details

- Designed for mounting in self-contained, non-metallic battery compartments.
- Reliable spring tension assures low contact resistance.
- · Recessed contact holds battery in place.
- · All clips have anti-rotation tab.

CAT. NO.	FIG. No.	В	C	Н	M MTG. HOLE	CELL SIZE
206	1	.625 (15.9)	.480 (12.2)	.500 (12.7)	.128 (3.3)	"AA"
207	2	.687 (17.4)	.547 (13.9)	.875 (22.2)	.128 (3.3)	"C"
208	2	.750 (19.1)	.562 (14.3)	1.260 (32.0)	.128 (3.3)	"D"



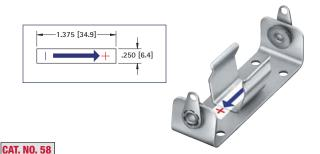


MATERIAL: .016 (.41) Spring Steel, Nickel Plate

POLARITY INDICATING LABEL

- No Gluing or Wetting NeededPressure Sensitive Adhesive Back
- Economical
- · Adheres To All Surfaces

Recommended where proper polarity of battery insertion or circuit polarity is to be shown. Labels are two color, (+) positive side red; arrow, (-) negative side blue.



BATTERY SPRING CONTACTS

"2/3A" · "AA" · "C" · "D"

Easy to assemble with eyelets or rivets. Refer to page 142.



CAT. NO.	Н	A	В	C	MATERIAL	CELL Size
211	.290 (7.4)	.335 (8.5)	.100 (2.5)	.140 (3.6)	.025 (.64) Dia. Spring Steel, Nickel Plate	"2/3 A" • "AA"
211-D	.850 (21.6)	.650 (16.5)	.162 (4.1)	.300 (7.6)	.040 (1.0) Dia. Spring Steel, Nickel Plate	"C" • "D"

INSULATED POLARIZING WASHERS

Prevents improper connection of battery which may cause damage to electronic equipment. Washers hold securely when snapped over eyelets. Used on our standardized battery holders. For "AA", "C" & "D" cells.





CAT. NO. 59 (RED)

CAT. NO. 60 (BLACK)

MATERIAL: Molded Polyethylene

