RECOMMENDED PCB LAYOUT FOR FTSH-1XX-XX-XXX-DV-XXX

11/12/2012 ECN-191153

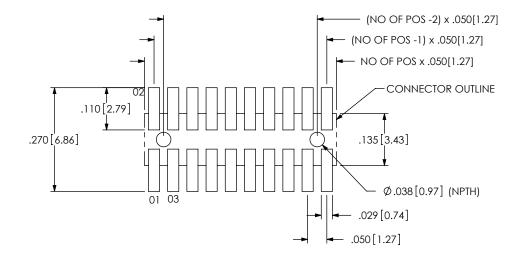



FIG 1 FTSH-1XX-XXX-DV-A ALL DIMENSIONS ARE SYMMETRIC ABOUT THE CENTERLINE.





RECOMMENDED STENCIL LAYOUT FOR FTSH-1XX-XX-XXX-DV-XXX

NOTES:

1. STENCIL TO BE .0060[.152] THICK.

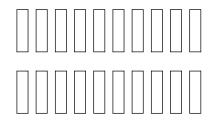


FIG 2 FTSH-1XX-XX-XX-DV-A (SAME AS FIG 1, DIFFERENT AS SHOWN)

> PROPRIETARY NOTE THIS DOCUMENT CONTAINS INFORMATION CONFIDENTIA AND PROPRIETARY TO SAMTEC, INC. AND SHALL NOT BE REPRODUCED OR TRANSFERED TO OTHER DOCUMENTS OR DISCLOSED TO OTHERS DO USED FOR ANY PURPOSE OTHER THAN THAT WINCH IT WAS OBTAINED WITHOUT THE EXPRESSED WRITTEN CONSENT OF SAMTEC, INC.



