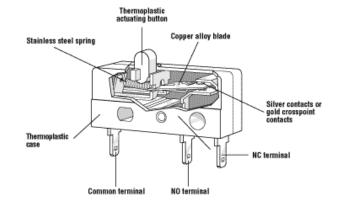
Not recommended for new designs Please review our DB series http://www.cherrycorp.com/english/switches/submini/db.htm

# SUBMINIATURE Switch http://www





#### Features

- 4 Contact Ratings
- Long life coil spring mechanism
- High temperature versions optional
- Four terminal types
- RoHS compliant

Electrical Ratings and Operating Life						
Switch Series	According to UL 1054					
	Nominal Load	Electrical Life at Rated Load				
E61	5A 125/250 VAC 5A, 30 VDC optional	6000				
E62	10.1A 125/250 VAC; 1/4HP 125VAC	6000				
E63	0.1A 125VAC 0.25A, 30 VDC optional	6000*				
E64	13A, 125VAC; 10.1A 250VAC	6000				

\* Indicates 100K UL Life Available. Contact Factory

#### **Technical Specifications**

Temperature Rating:	-40°C to 85°C 130°C optional using thermoset material. Special part number required.				
Flammability Rating	UL94HB				
Mounting:	Recommended screw: #2-56 round head Recommended torque: 2 inch lbs. max				
UL File Number:	E23301				

Specifications subject to change

#### **Material Specifications**

Case:	Thermoplastic
Actuating Button:	Thermoplastic Acetal
Terminal:	Silver Plated Commercial Bronze
Moving Blade:	Beryllium Copper
Spring:	Stainless Steel
Contacts:	E61, E62, E64: Fine Silver E63: Gold Crosspoint
Auxiliary Actuator:	Cold Rolled Steel (Nickel-Plated)





Not recommended for new designs Please review our DB series http://www.cherrycorp.com/english/switches/submini/db.htm

### **SUBMINIATURE**

## E61-E64 Series

#### **Commonly Stocked Distributor Items / Preferred Part Numbers**

ltem Number	Actuator	UL Rating	Maximum Operating Force (grams)	Maximum Pretravel inches (mm)	Operating Point* inches (mm)	Minimum Overtravel inches (mm)	Max. Movement Differential inches (mm)	Terminal Style	Actuation Length**
0E6100A0	Lava	5A 125/250VAC	90	.030 (0.76)	0.330 +/- 0.015 (8.38 +/- 0.38)	0.040 (1.06)	.004 (0.10)	0.093" QC	N/A
0E6100H0	- Lave	5A 125/250VAC	27	0.144 (3.66)	0.350 +/- 0.030 (8.89 +/- 0.76)	0.040 (1.02)	. 020 (0.51)	0.093" QC	0.271 (6.88)
0E6100K0		5A 125/250VAC	30	0.114 (2.90)	0.571 +/055 (14.50 +/- 1.4)	0.019 (.483)	0.015 (0.381)	0.093" QC	0.203 (5.16)
0E6110A0		5A 125/250VAC	90	.030 (0.76)	0.330 +/- 0.015 (8.38 +/- 0.38)	0.040 (1.06)	.004 (0.10)	Short Solder	N/A
0E6110H0	La	5A 125/250VAC	27	0.144 (3.66)	0.350 +/- 0.030 (8.89 +/- 0.76)	0.040 (1.02)	. 020 (0.51)	Short Solder	0.271 (6.88)
0E6110K0		5A 125/250VAC	30	0.114 (2.90)	0.571 +/055 (14.50 +/- 1.4)	0.019 (.483)	0.015 (0.381)	Short Solder	0.203 (5.16)
0E6130A0		5A 125/250VAC	90	.030 (0.76)	0.330+/- 0.015 (8.38+/- 0.38)	0.040 (1.06)	. 004 (0.10)	0.110" QC	N/A
0E6130K0		5A 125/250VAC	30	0.114 (2.90)	0.571 +/055 (14.50 +/- 1.4)	0.019 (.483)	0.015 (0.381)	0.110" QC	0.203 (5.16)
0E6150H0		5A 125/250VAC	9	0.416 (10.57)	0.350 +/- 0.175 (8.89 +/- 0.76)	0.050 (1.27)	0.050 (1.27)	0.093" QC	0.396 (10.06)
0E6160H0		5A 125/250VAC	9	0.416 (10.57)	0.350 +/- 0.175 (8.89 +/- 0.76)	0.050 (1.27)	0.050 (1.27)	Short Solder	0.396 (10.06)
0E6200A0	a lava	10.1A, 125/250VAC; 1/4HP 125VAC	21.2	.030 (0.76)	0.330 +/- 0.015 (8.38 +/- 0.38)	0.040 (1.06)	.004 (0.10)	0.093" QC	N/A
0E6200H0	· au	10.1A, 125/250VAC; 1/4HP 125VAC	56	0.144 (3.66)	0.350+/- 0.030 (8.89+/- 0.76)	0.040 (1.02)	. 020 (0.51)	0.093" QC	0.271 (6.88)
0E6200K0		10.1A, 125/250VAC; 1/4HP 125VAC	65	0.114 (2.90)	0.571 +/055 (14.50 +/- 1.4)	0.019 (.483)	0.015 (0.381)	0.093" QC	0.203 (5.16)
0E6210A0	a lava	10.1A, 125/250VAC; 1/4HP 125VAC	21.2	.030 (0.76)	0.330 +/- 0.015 (8.38 +/- 0.38)	0.040 (1.06)	.004 (0.10)	Short Solder	N/A
0E6210H0	·	10.1A, 125/250VAC; 1/4HP 125VAC	56	0.144 (3.66)	0.350 +/- 0.030 (8.89 +/- 0.76)	0.040 (1.02)	.020 (0.51)	Short Solder	0.271 (6.88)
0E6210K0		10.1A, 125/250VAC; 1/4HP 125VAC	65	0.114 (2.90)	0.571 +/055 (14.50 +/- 1.4)	0.019 (.483)	0.015 (0.381)	Short Solder	0.203 (5.16)
0E6230A0		10.1A, 125/250VAC; 1/4HP 125VAC	21.2	.030 (0.76)	0.330 +/- 0.015 (8.38 +/- 0.38)	0.040 (1.06)	.004 (0.10)	0.110" QC	N/A
0E6230K0		10.1A, 125/250VAC; 1/4HP 125VAC	65	0.114 (2.90)	0.571 +/055 (14.50 +/- 1.4)	0.019 (.483)	0.015 (0.381)	0.110" QC	0.203 (5.16)
0E6250A0	and and	10.1A, 125/250VAC; 1/4HP 125VAC	21 2	.030 (0.76)	0.330 +/- 0.015 (8.38 +/- 0.38)	0.040 (1.06)	. 004 (0.10)	PCB	N/A
0E6250K0		10.1A, 125/250VAC; 1/4HP 125VAC	33	0.379 (9.63)	0.570 +/- 0.158 (14.48 +/- 0.76)	0.040 (1.02)	0.050 (1.27)	0.093" QC	0.326 (8.28)
0E6260H0		10.1A, 125/250VAC; 1/4HP 125VAC	20	0.416 (10.57)	0.350 +/- 0.175 (8.89 +/- 0.76)	0.050 (1.27)	0.050 (1.27)	Short Solder	0.271 (6.88)
0E6300A0	a and	0.1A, 125VAC	90	.030 (0.76)	0.330 +/- 0.015 (8.38 +/- 0.38)	0.040 (1.06)	004 (0.10)	0.093" QC	N/A
0E6300H0	- aea	0.1A, 125VAC	27	0.144 (3.66)	0.350 +/- 0.030 (8.89 +/- 0.76)	0.040 (1.02)	020 (0.51)	0.093" QC	0.196 (4.98)
0E6300K0		0.1A, 125VAC	30	0.114 (2.90)	0.571 +/055 (14.50 +/- 1.4)	0.019 (.483)	0.015 (0.381)	0.093" QC	0.203 (5.16)
0E6310H0	- Lava	0.1A, 125VAC	27	0.144 (3.66)	0.350 +/- 0.030 (8.89 +/- 0.76)	0.040 (1.02)	.020 (0.51)	Short Solder	0.271 (6.88)
0E6310K0	- <u>-</u>	0.1A, 125VAC	30	0.114 (2.90)	0.571 +/055 (14.50 +/- 1.4)	0.019 (.483)	0.015 (0.381)	Short Solder	0.203 (5.16)
0E6330K0		0.1A, 125VAC	30	0.114 (2.90)	0.571 +/055 (14.50 +/- 1.4)	0.019 (.483)	0.015 (0.381)	0.093" QC	0.203 (5.16)
0E6350H0		0.1A, 125VAC	9	0.416 (10.57)	0.350 +/- 0.175 (8.89 +/- 0.76)	0.050 (1.27)	0.050 (1.27)	0,093" QC	0.396 (10.06)

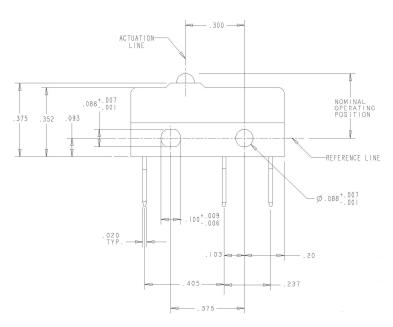
\* Measured using Reference Line shown on drawing on following page. \*\* Actuator tolerance of +/- 0.031" (0.79 mm)



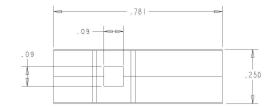
**SUBMINIATURE** 

**E61-E64 Series** 

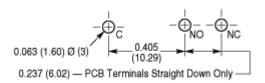
**Dimensions inches** 



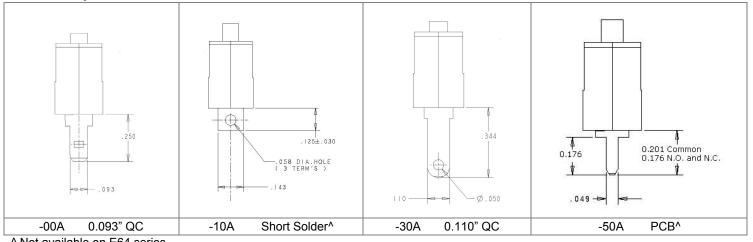
Not recommended for new designs Please review our DB series http://www.cherrycorp.com/english/switches/submini/db.htm



**PCB** Terminal Footprint



#### **Terminal Options inches**



^ Not available on E64 series

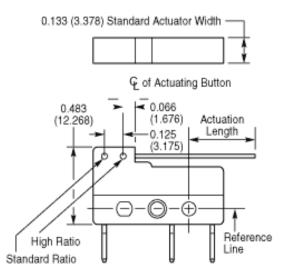
· Consult factory for switch part numbers if ordering pcb terminals

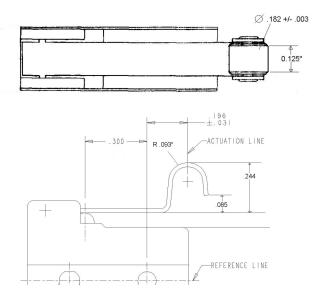
#### **Terminal Mating Connectors:**

- 0.093" QC terminals mate with AMP part number 60432-1
- 0.110" QC terminals mate with AMP part number 42068-1



#### Actuators





#### **Ordering Information**

- 1. Select the contact rating prefix you need (E61-E64).
- 2. Combine the prefix with the corresponding terminal configuration. For example part number E63-50H will provide you with a gold crosspoint subminiature switch with 0.093" QC terminals and a straight lever with a 0.396" actuation length
- 3. To order a normally open version simply 'add 1' to the suffix to obtain E63-01H and normally closed 'add 2' for part number E63-02H.
- 4. To order a E62-50K with 0.110" QC terminals, "add" the new terminal code (-30) to the part number E62-80K will be the resulting part number for a subminiature switch with 0.110" QC terminals and a roller lever with a 0.326" actuation length.

#### Contact

Call, fax or visit our Website for more information.

**ZF Electronics Corporation** 11200 88th Avenue Pleasant Prairie, WI 53158

Phone: 262.942.6500 Web: <u>www.cherrycorp.com</u> Email: <u>cep\_sales@zf.com</u> Fax: 262.942.6566 The manufacturer accepts no liability for errors or non-availability, and reserves the right to change specifications without prior notice.

Technical data relates to product specifications only. Features may differ from those described. Only drawings combined with product specifications shall be deemed binding.

© 2007 ZF Electronics Corporation

Last Updated: 061212

