

# Cree® PLCC6 3 in 1 SMD LED CLM6T-RKB

## **PRODUCT DESCRIPTION**

SMD LEDs are packaged in the industry-standard package. These LEDs have high-reliability performance and are designed to work under a wide range of environmental conditions. This highreliability feature makes them ideally suited to be used under architectural lighting application conditions.

Their wide viewing angle make these LEDs ideally suited for channel letters or architectural lighting applications. The flat-top emitting surface makes it easy for these LEDs to mate with light pipes.

## FEATURES

- Size (mm):3.5 x 3.3
- Color and Typical Dominant Wavelength: Red (628nm)
- Luminous Intensity (mcd) CLM6T-RKB: (710 - 1800)
- Viewing angle: 120 degree
- Lead-Free
- RoHS Compliant



## **APPLICATIONS**

- Full-Color Video Screen
- Decorative lighting
- Amusement



# ABSOLUTE MAXIMUM RATINGS ( $T_A = 25^{\circ}C$ )

Items	Symbol	Absolute Maximum Rating	Unit
Forward Current	I <sub>F</sub>	3 x 50	mA
Peak Forward Current Note	I <sub>FP</sub>	3 x 200	mA
Reverse Voltage	V <sub>R</sub>	5	V
Power Dissipation	P <sub>D</sub>	3 x 160	mW
Operation Temperature	T <sub>opr</sub>	-40 ~ +100	°C
Storage Temperature	T <sub>stg</sub>	-40 ~ +100	°C
Junction Temperature	TJ	110	°C
Junction/ambient 1 chip on	R <sub>THJA</sub>	450	°C/W
Junction/ambient 3 chips on	R <sub>THJA</sub>	650	°C/W
Junction/solder point 1 chip on	R <sub>thus</sub>	300	°C/W
Junction/solder point 3 chips on	R <sub>THJS</sub>	450	°C/W

**Note:** Pulse width  $\leq 0.1$  msec, duty  $\leq 1/10$ .

# **TYPICAL ELECTRICAL & OPTICAL CHARACTERISTICS (T<sub>A</sub> = 25^{\circ}C)**

Characteristics	Symbol	Condition	Unit	Minimum	Typical	Maximum	
Forward Voltage	V <sub>F</sub>	$I_{F} = 20 \text{ mA}$	V		2.5	3.2	
Reverse Current	I <sub>R</sub>	$V_{R} = 5 V$	μA			10	
Dominant Wavelength	$\lambda_{\rm D}$	$I_{F} = 3 \times 20 \text{ mA}$	nm	621	628	636	
Luminous Intensity	I <sub>v</sub>	$I_{F} = 3 \times 20 \text{ mA}$	mcd	710	1100		
Viewing Angle at 50%	201⁄2	I <sub>F</sub> = 3 x 20 mA	deg		120		



# INTENSITY BIN LIMIT ( $I_F = 3 \times 20 \text{ mA}$ )

#### Red (CLM6T-RKB)

Bin Code	Min. (mcd)	Max. (mcd)
Va	710	900
Vb	900	1120
Wa	1120	1400
Wb	1400	1800

Tolerance of measurement of luminous intensity is  $\pm 10\%$ .

# COLOR BIN LIMIT ( $I_F = 3 \times 20 \text{ mA}$ )

#### Red (CLM6T-RKB)

Bin Code	Min.(nm)	Max.(nm)		
RF	621	636		

Tolerance of measurement of dominant wavelength is  $\pm 1$  nm.



## **ORDER CODE TABLE\***

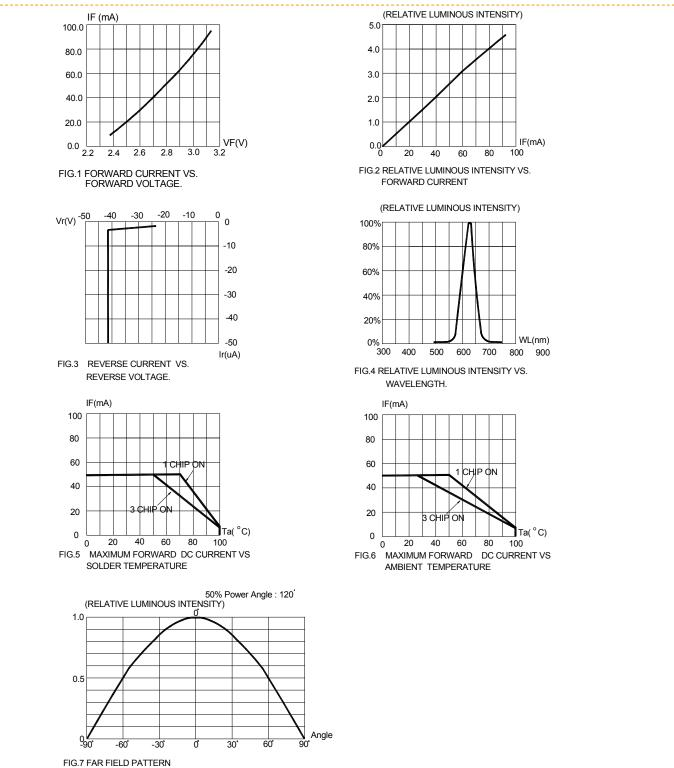
Color Kit Number	Viewing Angle	Luminous Int	Dominant Wavelength					
		Min.	Max.	Color Bin	Min. (nm)	Color Bin	Max. (nm)	
Red	CLM6T-RKB-CVaWbFF3	120	710	1800	RF	621	RF	636

Notes:

- 1. The above kit numbers represent order codes that include multiple intensity-bin and color-bin codes. Only one intensity-bin code and one color-bin code will be shipped on each bulk. Single intensity-bin code and single color-bin codes will not be orderable.
- 2. Please refer to the "Cree LED Lamp Reliability Test Standards" document for reliability test conditions.
- 3. Please refer to the "Cree LED Lamp Soldering & Handling" document for information about how to use this LED product safely.



#### GRAPHS

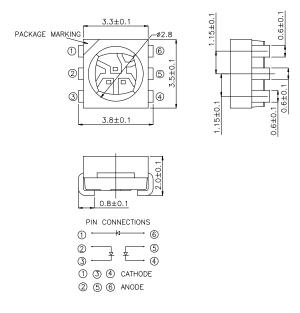


The above data are collected from statistical figures that do not necessarily correspond to the actual parameters of each single LED. Hence, these data will be changed without further notice.



#### **MECHANICAL DIMENSIONS**

All dimensions are in mm.



#### NOTES

#### **RoHS** Compliance

The levels of environmentally sensitive, persistent biologically toxic (PBT), persistent organic pollutants (POP), or otherwise restricted materials in this product are below the maximum concentration values (also referred to as the threshold limits) permitted for such substances, or are used in an exempted application, in accordance with EU Directive 2002/95/ EC on the restriction of the use of certain hazardous substances in electrical and electronic equipment (RoHS), as amended through April 21, 2006.

#### Vision Advisory Claim

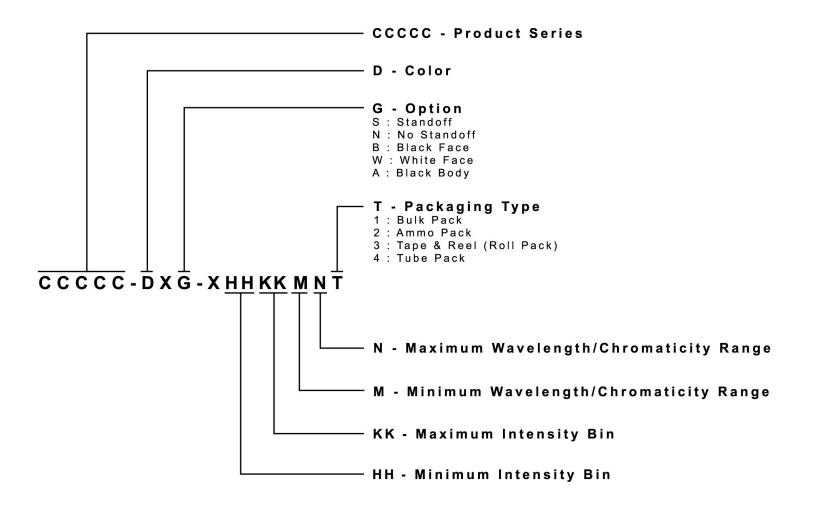
Users should be cautioned not to stare at the light of this LED product. The bright light can damage the eye.



## **KIT NUMBER SYSTEM**

Cree LED lamps are tested and sorted into performance bins. A bin is specified by ranges of color, forward voltage, and brightness. Sorted LEDs are packaged for shipping in various convenient options. Please refer to the "Cree LED Lamp Packaging Standard" document for more information about shipping and packaging options.

Cree LEDs are sold by order codes in combinations of bins called kits. Order codes are configured in the following manner:





# PACKAGING

- The boxes are not water resistant and they must be kept away from water and moisture.
- The LEDs are packed in cardboard boxes after packaging in normal or anti-electrostatic bags.
- Cardboard boxes will be used to protect the LEDs from mechanical shocks during transportation.
- The reel pack is applied in SMD LED.
- Max 1000 pcs per reel.

