

STEVAL-TDR017V1

Demonstration board using the PD84001 for UHF RFID reader and 2-way radio

Features

- Excellent thermal stability
- Frequency: 860 960 MHz
- Supply voltage: 7.2 V
- Output power: 1 W
- Power gain: 14.6 ±0.4 dB
- Efficiency: 51 % 53 %
- Load mismatch: 20:1
- BeO-free amplifier

Description

The STEVAL-TDR017V1 is a demonstration board using the PD84001 LDMOS transistor. It is designed for UHF RFID reader and 2-way radio applications.




Table 1. Device summary

Part number STEVAL-TDR017V1

Contents

1	Electrical characteristics	3
2	Impedance	4
3	Test circuit	5
4	Revision history	7



1 Electrical characteristics

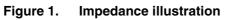
 T_{A} = +25 °C, V_{DD} = 7.2 V, I_{dq} = 50 mA

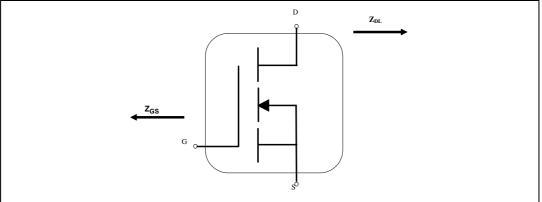
 Table 2.
 Electrical specifications

Symbol	Test conditions	Min	Тур	Max	Unit
Freq	Frequency range	860		960	MHz
P _{OUT}			1		W
Gain	@ P _{IN} = 16 dBm		14.6 ±0.4		dB
ND	@ P _{IN} = 16 dBm		51 - 53		%
H2	2nd harmonic @ P _{IN} = 16 dBm		-44 / -47		dBc
H3	3rd harmonic @ P _{IN} = 16 dBm		-51 / -57		dBc
VSWR	Load mismatch all phases @ $P_{OUT} = 1 W$			20:1	



2 Impedance

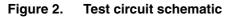




F(MHz)	Z _{GS}	Z _{DL}
860	4,36 + j1,91	5,67 - j0,89
870	4,41 + j2,00	5,58 - j0,69
880	4,46 + j2,07	5,52 - j0,43
890	4,48 + j2,15	5,41 - j0,20
900	4,51 + j2,19	5,32 + j0,03
910	4,53 + j2,22	5,26 + j0,25
920	4,57 + j2,30	5,203 + j0,47
930	4,51 + j2,31	5,07 + j0,68
940	4,53 + j2,34	5,05 + j0,93
950	4,53 + j2,34	4,99 + j1,13
960	4,49 + j2,34	4,92 + j1,31



3 Test circuit



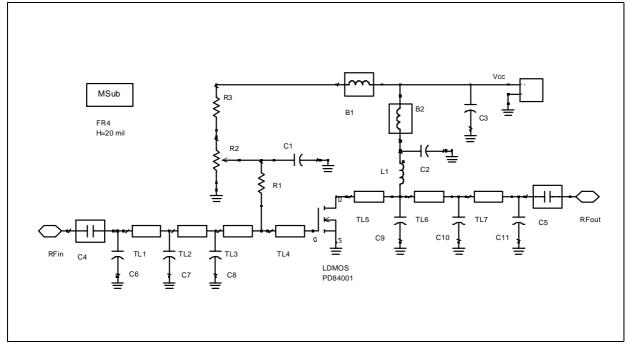


Table 4. Part list

Component ID	Description	Value	Case size	Manufacturer	Part code
B1	Ferrite Bead			Panasonic	EXCELDRC35C
B2	Ferrite Bead			Panasonic	EXCELDRC35C
C1, C2	Capacitor	120 pF	0603	Murata	GRM39-C0G121J50D500
C3	Capacitor	1 µF	0603	Murata	GRM39-X5R105K16D52K
C4, C5	Capacitor	39 pF	0603	Murata	GRM39-C0G390J50D500
C6	Capacitor	2.7 pF	0603	Murata	GRM39-C0G2R7C50Z500
C7	Capacitor	6,8 pF	0603	Murata	GRM39-C0G6R8D50Z500
C8	Capacitor	15 pF	0603	Murata	GRM39-C0G150J50D500
C9	Capacitor	10 pF	0603	Murata	GRM39-C0G100D50D500
C10	Capacitor	2.7 pF	0603	Murata	GRM39-C0G2R7C50Z500
C11	Capacitor	1 pF	0603	Murata	GRM39-C0G010C50Z500
L1	Inductor	12.55 nH		Coilcraft	1606-10
R1	Resistor	510 Ω	0603	Tyco lectronics	
R2	Potentiometer	10 KΩ		Bourns electronics	3214W-1-103E
R3	Resistor	1 K	0603	Tyco electronics	01623440-1




Doc ID 18091 Rev 1

Component ID	Description	Value	Case size	Manufacturer	Part code
TL1	Transmission line	W = 0.92mm	L = 12,6 mm		
TL2	Transmission line	W = 0.92mm	L = 3,55 mm		
TL3	Transmission line	W = 0.92mm	L = 2,55 mm		
TL4	Transmission line	W = 0.92mm	L = 1,8 mm		
TL5	Transmission line	W = 0.92mm	L = 3.1 mm		
TL6	Transmission line	W = 0.92mm	L = 8,8 mm		
TL7	Transmission line	W = 0.92mm	L = 6,4 mm		
RF in, RF out	SMA-CONN	50 Ω	60 mils	JOHNSON	142-0701-801
PD84001	LDMOS			STMicroelectronics	PD84001
Board	FR-4 THk=0.020" 2OZ Cu both sides				

Table 4.Part list (continued)

Figure 3. Demonstration board photo





4 Revision history

Table 5.Document revision history

Date	Revision	Changes
11-Oct-2010	1	Initial release.



Please Read Carefully:

Information in this document is provided solely in connection with ST products. STMicroelectronics NV and its subsidiaries ("ST") reserve the right to make changes, corrections, modifications or improvements, to this document, and the products and services described herein at any time, without notice.

All ST products are sold pursuant to ST's terms and conditions of sale.

Purchasers are solely responsible for the choice, selection and use of the ST products and services described herein, and ST assumes no liability whatsoever relating to the choice, selection or use of the ST products and services described herein.

No license, express or implied, by estoppel or otherwise, to any intellectual property rights is granted under this document. If any part of this document refers to any third party products or services it shall not be deemed a license grant by ST for the use of such third party products or services, or any intellectual property contained therein or considered as a warranty covering the use in any manner whatsoever of such third party products or services or any intellectual property contained therein.

UNLESS OTHERWISE SET FORTH IN ST'S TERMS AND CONDITIONS OF SALE ST DISCLAIMS ANY EXPRESS OR IMPLIED WARRANTY WITH RESPECT TO THE USE AND/OR SALE OF ST PRODUCTS INCLUDING WITHOUT LIMITATION IMPLIED WARRANTIES OF MERCHANTABILITY, FITNESS FOR A PARTICULAR PURPOSE (AND THEIR EQUIVALENTS UNDER THE LAWS OF ANY JURISDICTION), OR INFRINGEMENT OF ANY PATENT, COPYRIGHT OR OTHER INTELLECTUAL PROPERTY RIGHT.

UNLESS EXPRESSLY APPROVED IN WRITING BY AN AUTHORIZED ST REPRESENTATIVE, ST PRODUCTS ARE NOT RECOMMENDED, AUTHORIZED OR WARRANTED FOR USE IN MILITARY, AIR CRAFT, SPACE, LIFE SAVING, OR LIFE SUSTAINING APPLICATIONS, NOR IN PRODUCTS OR SYSTEMS WHERE FAILURE OR MALFUNCTION MAY RESULT IN PERSONAL INJURY, DEATH, OR SEVERE PROPERTY OR ENVIRONMENTAL DAMAGE. ST PRODUCTS WHICH ARE NOT SPECIFIED AS "AUTOMOTIVE GRADE" MAY ONLY BE USED IN AUTOMOTIVE APPLICATIONS AT USER'S OWN RISK.

Resale of ST products with provisions different from the statements and/or technical features set forth in this document shall immediately void any warranty granted by ST for the ST product or service described herein and shall not create or extend in any manner whatsoever, any liability of ST.

ST and the ST logo are trademarks or registered trademarks of ST in various countries.

Information in this document supersedes and replaces all information previously supplied.

The ST logo is a registered trademark of STMicroelectronics. All other names are the property of their respective owners.

© 2010 STMicroelectronics - All rights reserved

STMicroelectronics group of companies

Australia - Belgium - Brazil - Canada - China - Czech Republic - Finland - France - Germany - Hong Kong - India - Israel - Italy - Japan -Malaysia - Malta - Morocco - Philippines - Singapore - Spain - Sweden - Switzerland - United Kingdom - United States of America

www.st.com

Doc ID 18091 Rev 1

