

STEVAL-IFS004V1

Metal body proximity detector based on the TDE0160

Data Brief

Features

■ Supply voltage: +4 V to +36 V

■ Supply current: <1.2 mA

Loss resistance: 5 kΩ to 50 kΩ
 Oscillator frequency: <1 MHz

■ Output transistor: I_C= 20 mA, V_{CE(sat)} < 1.1 V

Description

This demonstration board is based on the TDE0160, a device designed to detect metal bodies using the effect of eddy currents on the HF losses of a coil. It has two complementary open collector outputs with peak limiting. Hysteresis is adjustable, and an electronic switching circuit is incorporated for disabling both outputs. An internal Zener diode maintains "dipole" operation of the supply voltage to the circuit.



1 Bill of material and electrical schematic

1.1 Bill of material

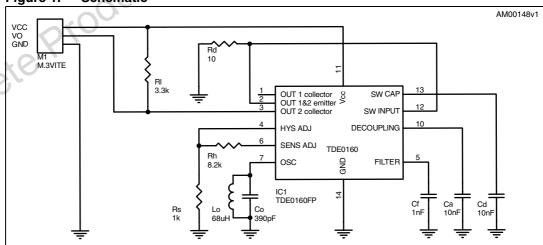
Table 1. BOM list

Component	Value	Description
Ca	10 nF, 50 V SMD capacitor 1206 size	
Cd	10 nF, 50 V SMD capacitor 1206 size	
Cf	1 nF, 50 V	SMD capacitor 1206 size
Со	390 pF, 50 V	SMD capacitor 1206 size
IC1	TDE0160FP	ST IC SO14 package
Lo	68 μH	B82462-4683K ⁽¹⁾
M1	Screw plug 3 position	Sub miniaturization plug
Rd	10 Ω	SMD resistor 1206 size
Rh	8.2 kΩ	SMD resistor 1206 size
RI	3.3 kΩ	SMD resistor 1206 size
Rs	1 kΩ	SMD resistor 1206 size

^{1.} This component must be assembled on an external support

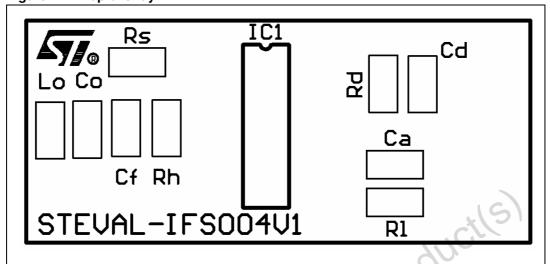
1.2 Electrical schematic

Figure 1. Schematic

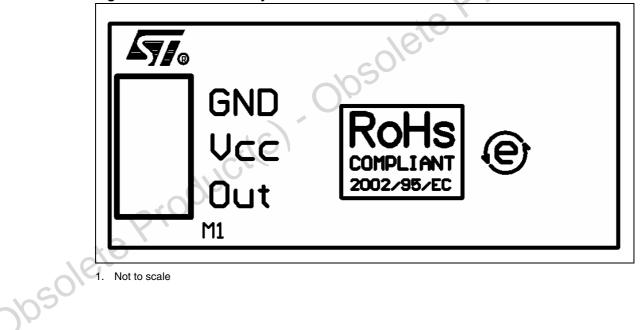


5

Top overlay (1) Figure 2.



Bottom overlay (1) Figure 3.



577

Revision history STEVAL-IFS004V1

2 Revision history

Table 2. Document revision history

	Date	Revision	Changes
	02-Apr-2008	1	Initial release
	04-Aug-2008	2	Minor changes to the <i>Description</i> text. Modified the Co capacitor value in <i>Table 1: BOM list</i> and <i>Figure 1: Schematic</i> .
Obsole	je Prod	ucil	Schematic.

Please Read Carefully:

Information in this document is provided solely in connection with ST products. STMicroelectronics NV and its subsidiaries ("ST") reserve the right to make changes, corrections, modifications or improvements, to this document, and the products and services described herein at any time, without notice.

All ST products are sold pursuant to ST's terms and conditions of sale.

Purchasers are solely responsible for the choice, selection and use of the ST products and services described herein, and ST assumes no liability whatsoever relating to the choice, selection or use of the ST products and services described herein.

No license, express or implied, by estoppel or otherwise, to any intellectual property rights is granted under this document. If any part of this document refers to any third party products or services it shall not be deemed a license grant by ST for the use of such third party products or services, or any intellectual property contained therein or considered as a warranty covering the use in any manner whatsoever of such third party products or services or any intellectual property contained therein.

UNLESS OTHERWISE SET FORTH IN ST'S TERMS AND CONDITIONS OF SALE ST DISCLAIMS ANY EXPRESS OR IMPLIED WARRANTY WITH RESPECT TO THE USE AND/OR SALE OF ST PRODUCTS INCLUDING WITHOUT LIMITATION IMPLIED WARRANTIES OF MERCHANTABILITY, FITNESS FOR A PARTICULAR PURPOSE (AND THEIR EQUIVALENTS UNDER THE LAWS OF ANY JURISDICTION), OR INFRINGEMENT OF ANY PATENT, COPYRIGHT OR OTHER INTELLECTUAL PROPERTY RIGHT.

UNLESS EXPRESSLY APPROVED IN WRITING BY AN AUTHORIZED ST REPRESENTATIVE, ST PRODUCTS ARE NOT RECOMMENDED, AUTHORIZED OR WARRANTED FOR USE IN MILITARY, AIR CRAFT, SPACE, LIFE SAVING, OR LIFE SUSTAINING APPLICATIONS, NOR IN PRODUCTS OR SYSTEMS WHERE FAILURE OR MALFUNCTION MAY RESULT IN PERSONAL INJURY, DEATH, OR SEVERE PROPERTY OR ENVIRONMENTAL DAMAGE. ST PRODUCTS WHICH ARE NOT SPECIFIED AS "AUTOMOTIVE GRADE" MAY ONLY BE USED IN AUTOMOTIVE APPLICATIONS AT USER'S OWN RISK.

Resale of ST products with provisions different from the statements and/or technical features set forth in this document shall immediately void any warranty granted by ST for the ST product or service described herein and shall not create or extend in any manner whatsoever, any liability of ST.

ST and the ST logo are trademarks or registered trademarks of ST in various countries.

Information in this document supersedes and replaces all information previously supplied.

The ST logo is a registered trademark of STMicroelectronics. All other names are the property of their respective owners.

© 2008 STMicroelectronics - All rights reserved

STMicroelectronics group of companies

Australia - Belgium - Brazil - Canada - China - Czech Republic - Finland - France - Germany - Hong Kong - India - Israel - Italy - Japan - Malaysia - Malta - Morocco - Singapore - Spain - Sweden - Switzerland - United Kingdom - United States of America

www.st.com

577