

3.2mmx1.6mm SMD CHIP LED LAMP

Blue

Part Number: APT3216VBC/D



ATTENTION OBSERVE PRECAUTIONS FOR HANDLING **ELECTROSTATIC** DISCHARGE SENSITIVE **DEVICES**

Features

- 3.2mmx1.6mm SMT LED, 0.75mm thickness.
- Low power consumption.
- Wide viewing angle.
- Ideal for backlight and indicator.
- Various colors and lens types available.
- Package: 2000pcs / reel.
- Moisture sensitivity level : level 3.
- RoHS compliant.

Description

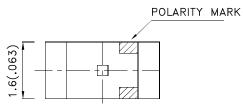
The Blue source color devices are made with InGaN Light Emitting Diode.

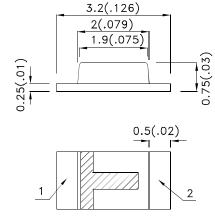
Static electricity and surge damage the LEDS.

It is recommended to use a wrist band or anti-electrostatic glove when handling the LEDs.

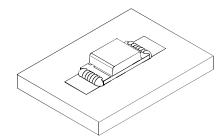
All devices, equipment and machinery must be electrically grounded.

Package Dimensions









SPEC NO: DSAK8317

APPROVED: WYNEC

- 1. All dimensions are in millimeters (inches).
- 2. Tolerance is $\pm 0.2 (0.008")$ unless otherwise noted.
- The specifications, characteristics and technical data described in the datasheet are subject to change without prior notice.
 The device has a single mounting surface. The device must be mounted according to the specifications.

REV NO: V.3B

DATE: APR/10/2012 PAGE: 1 OF 5 CHECKED: Allen Liu DRAWN: F.Cui ERP: 1203011008

Selection Guide

Part No.	Dice	Lens Type	lv (mcd) [2] @ 20mA		Viewing Angle [1]
		,	Min.	Тур.	201/2
APT3216VBC/D	Blue (InGaN)	Water Clear	120	180	120°

- 1. θ 1/2 is the angle from optical centerline where the luminous intensity is 1/2 of the optical peak value.
- Luminous intensity/ luminous Flux: +/-15%.
 Luminous intensity value is traceable to the CIE127-2007 compliant national standards.

Electrical / Optical Characteristics at TA=25°C

Symbol	Parameter	Device	Тур.	Max.	Units	Test Conditions
λpeak	Peak Wavelength	Blue	465		nm	IF=20mA
λD [1]	Dominant Wavelength	Blue	470		nm	IF=20mA
Δλ1/2	Spectral Line Half-width	Blue	22		nm	I=20mA
С	Capacitance	Blue	100		pF	VF=0V;f=1MHz
VF [2]	Forward Voltage	Blue	3.3	4	V	IF=20mA
lR	Reverse Current	Blue		50	uA	V _R =5V

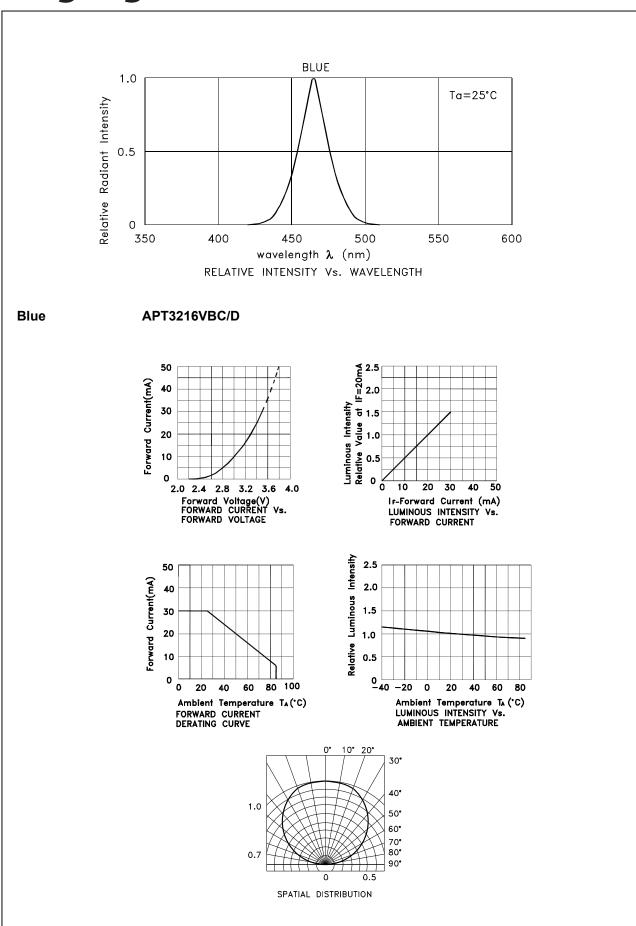
- 1.Wavelength: +/-1nm.
- Forward Voltage: +/-0.1V.
 Wavelength value is traceable to the CIE127-2007 compliant national standards.

Absolute Maximum Ratings at TA=25°C

Parameter	Blue	Units		
Power dissipation	120	mW		
DC Forward Current	30	mA		
Peak Forward Current [1]	100	mA		
Reverse Voltage	5	V		
Operating Temperature	-40°C To +85°C			
Storage Temperature	-40°C To +85°C			

1. 1/10 Duty Cycle, 0.1ms Pulse Width.

SPEC NO: DSAK8317 **REV NO: V.3B** DATE: APR/10/2012 PAGE: 2 OF 5 APPROVED: WYNEC **CHECKED: Allen Liu** DRAWN: F.Cui ERP: 1203011008



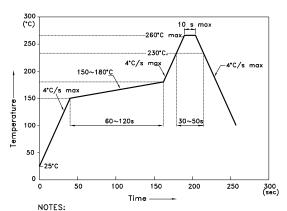
 SPEC NO: DSAK8317
 REV NO: V.3B
 DATE: APR/10/2012
 PAGE: 3 OF 5

 APPROVED: WYNEC
 CHECKED: Allen Liu
 DRAWN: F.Cui
 ERP: 1203011008

APT3216VBC/D

Reflow soldering is recommended and the soldering profile is shown below. Other soldering methods are not recommended as they might cause damage to the product.

Reflow Soldering Profile For Lead-free SMT Process.



- NOTES:

 1.We recommend the reflow temperature 245°C(+/-5°C). The maximum soldering temperature should be limited to 260°C.

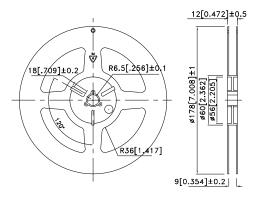
 2.Don't cause stress to the epoxy resin while it is exposed to high temperature.

 3.Number of reflow process shall be 2 times or less.

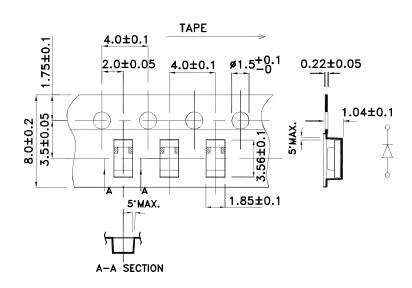
Recommended Soldering Pattern (Units: mm; Tolerance: ± 0.1)

1.75 2.0 1.75

Reel Dimension



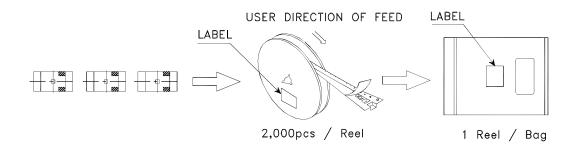
Tape Dimensions (Units: mm)

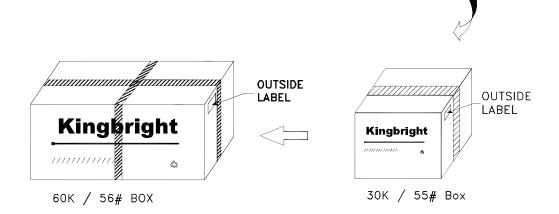


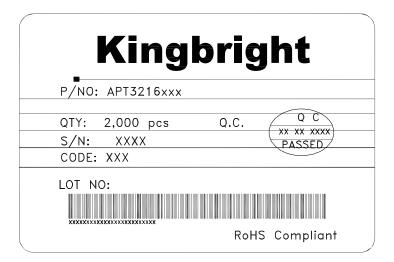
SPEC NO: DSAK8317 **REV NO: V.3B** DATE: APR/10/2012 PAGE: 4 OF 5 **APPROVED: WYNEC CHECKED: Allen Liu** DRAWN: F.Cui ERP: 1203011008

PACKING & LABEL SPECIFICATIONS

APT3216VBC/D







SPEC NO: DSAK8317 APPROVED: WYNEC REV NO: V.3B CHECKED: Allen Liu DATE: APR/10/2012 DRAWN: F.Cui PAGE: 5 OF 5 ERP: 1203011008