# ILAPS™ AN1 Series

**Intrinsically Linear Angular Position Sensor** 



#### **Description**

The devices specified in this product specification are non-contact angular position sensors, which utilize ZFE ILAPS technology. The sensors operate through the use of Hall Effect technology with magnetic fields generated by rare earth magnets. These sensors provide a linear change in voltage output (ratio metric to the input voltage) corresponding to an angular rotation of the input shaft.

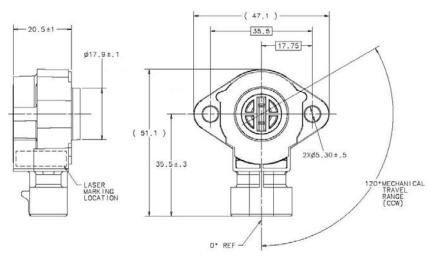
#### Features and Benefits

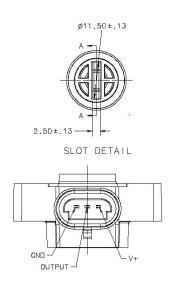
- Patented non-contact angular position sensor
- Magnet/sensor orientation provides intrinsically linear output over 80 degrees of electrical rotation (120 degrees mechanical rotation) without need for electrical compensation
- Return spring provides resistance to CCW motion
- Fully encapsulated electronics
- Tested to SAE J1113 standards for EMI/ESD Protection
- CW version AN102101 available

#### **Applications**

- Throttle and valve position sensing
- Pedal position sensing
- Joystick position
- Gear Position

#### **Dimensions** mm





## AN101101

#### **Mechanical Specifications**

Mechanical Travel	120° CCW maximum
Return Spring Torque	5 in-oz min to 30 in-oz
Mass	24 grams
Life	+ 10 million full cycles
Mating Connector	Delphi Metri Pack 150 series Housing: 12162185
	Terminal: 12124075 / 12047680

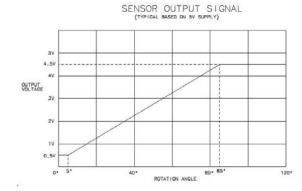
#### **Electrical Specifications**

Effective Rotational Sensing Range	5° to 85°
Input Voltage	Regulated supply voltage of 5 ± 0.5 Volts
Input Current	8 mA at 5 VDC
Output Shorted to Ground	12mA max
Maximum Overvoltage	16 VDC
Sensor Output @ 5VDC (Ratiometric to Input Voltage)	0.5 to 4.5V max.
Output Linearity @ 5VDC (Analog Output)	±2.0% of full scale
Resolution	Analog
Electrostatic Discharge	SAE J1113-13; Contact +/- 8kV, Air +/- 15kV
Radiated Immunity	SAE J1113-21 10kHz -18GHz, 100 V/m
Immunity to Magnetic Fields	SAE J1113-22 Class C, 200µT AC Field 45Hz to 2kHz
minumity to magnetic rields	10 Gauss, 800A/m DC Field
Conduction and Coupling	SAE J1113-12 Test Level C, Region 1
Immunity to AC Fields	SAE J1113-26 Class C 15,000 V/m
Radiated Emissions	SAE J1113-41 Class 4

#### **Environmental Specifications**

Vibration	8 G nominal, 20 Hz to 2KHz
Drop	1 meter onto concrete
Operating Temperature	-40°C to +125°C
Storage Temperature	-40°C to +135°C
Salt Spray	MIL-STD-202F, Method 101, Test Condition A
Dust	SAE J1455, Section 4.7.3

### **Output Voltage % of Supply**



Specifications subject to change without notice.

#### Contact

For more information.

#### **ZF Electronics Corporation**

11200 88th Avenue Pleasant Prairie, WI 53158

 Phone:
 262.942.6500

 Web:
 www.cherrycorp.com

 E-Mail:
 cep\_sales@zf.com

 Fax:
 262.942.6566

© 2010 ZF Electronics Last Update 110511

